

Technical Information

Updated February 2024



TABLE OF CONTENTS

(Ctrl+click to go to specific section)

Contacts and Policies	2
Directions and Parking	3
Loading Dock	4
Stage	5
House Information	6
Production	7
Rigging	8-9
Power and Lighting	10-11
Sound	12-14
Projection and Concert Equipment	15
Wardrobe	16
Risers	17
Miscellaneous and Facility Equipment	18
Available Rental Equipment	19-20

MANAGEMENT CONTACT



Katy Glodosky
Executive Director
kglodosky@weillcenter.com
(920) 208-0808 x 106

PRODUCTION CONTACT



Tracey Cook
Production Coordinator
tcook@weillcenter.com
(612) 889-0952

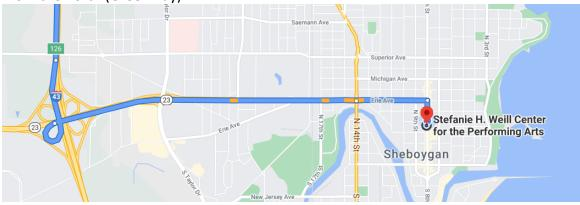
POLICIES

- No smoking anywhere in the theatre.
- No eating or drinking in the control booth.
- The company will be responsible for the replacement or repair of any damages that their staff may create to the equipment or the facility.
- No use of fog or haze without advanced permission.
- No person shall be allowed on the <u>MOVING</u> stage apron. Only once apron is in place and secured at stage, audience, or orchestra level will access be allowed!
- USE OF EQUIPMENT: All Weill Center equipment must be operated exclusively by Weill Center personnel at prevailing rates.
- EQUIPMENT/SERVICES: User shall pay for equipment or services requested or required based on current rates. Additional charges may apply for services or equipment that are unavailable or not in inventory. Use fee includes heat/air conditioning as appropriate for the season, non-theatrical lighting, electricity, and janitorial services.
- FLAMEPROOFING: All scenic materials used on the stage of the Center must conform to the Uniform Fire Code regarding flame-proofing.
- STAGE FLOOR: The use of nails, screws, lags or other penetrating fastening devices in the stage floor is prohibited. The use of rosin or other floor treatments directly on the stage floor is prohibited.
- SIGNS AND POSTERS: Signs or posters may not be displayed in any manner either inside or outside the facility, except where proper tack boards or easels are provided by the Weill Center. The use of tape, tacks, nails or staples on any wall, window or door surface is prohibited.

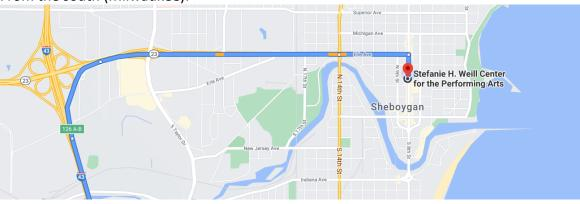
DIRECTIONS - Weill Center, 826 N 8th Street, Sheboygan, WI 53081

Sheboygan is located halfway between Milwaukee and Green Bay on Interstate 43. Take Exit 126 (Highway 23 East) into Sheboygan. Keep straight. Highway 23 will turn into Kohler Memorial Dr. and then into Erie Ave. Stay on Erie Ave. until you reach 8th St., turn right/south onto 8th St. and proceed 2 blocks. You will see the Sheboygan marquee on the right (west) side of the street.





From the south (Milwaukee):



PARKING

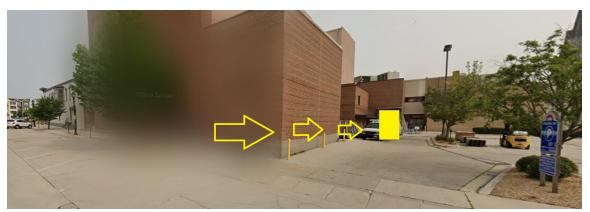
There is metered parking (7am - 5pm) on all streets surrounding the theatre. Nights (after 5 p.m.) and weekends (Saturday and Sunday) parking is free. There are reserved parking spaces in the parking lot on the corner of 9^{th} and Niagara St., which is to the rear of the theatre. The loading dock is located in the same parking lot. Additional (free) street parking is located between 7^{th} and 8^{th} St. on Niagara Ave.

Street / parking lot can be reserved for buses and semis if requested with venue in advance.

LOADING DOCK

The loading dock is located directly behind the building on 9th and Niagara Avenue.



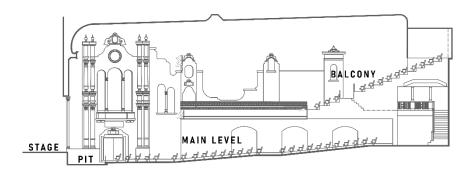


Loading dock is at dock height. There is only a single bay door (10' h x 8' w) with hydraulic dock leveler. Dock is located at stage height just off stage left. The dock is wedge shaped and currently houses Acoustical towers, scissor lift, drape hampers and Apron stairs. This leaves minimal space for equipment storage.

Shore power (30 amp & 50 amp) for buses is located off of loading dock.

NOTE: parking in the dock during performances must be communicated during advance. (The loading zone contains Emergency Doors for House Right.)

HOUSE INFORMATION



Total Permanent Seats: 1151

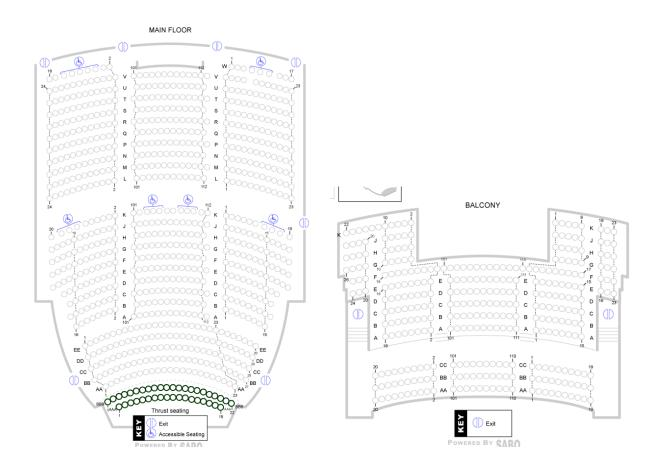
Main Floor: 813 Balcony: 338

Temporary seating on thrust: 40

Accessible seating is available only on the Main Floor


• The Balcony has no elevator and is only accessible via stairs





STAGE SPECIFICATIONS





Proscenium Height27'6"

Trim.....30' Width.....40'

Stage size PL to back wall.......37'0"

PL to DS edge......2'3"

Wing space SL.....14'x29'

SR.....6'x26' US crossover.....3'0"

Crossover may also occur via basement corridor

Orchestra pit/ Apron Max. Length......43'3"

Max. Width......11'7"
Stage to Audience..... 3'2"

Full Depth..... 11'0"

*ORCHESTRA PIT IS MOVABLE

FLOOR

Deck in sprung deck Apron and first 10' of DS is Cherry tongue and groove. US is black painted plywood.

NOTE: NO drilling or screwing into deck anywhere!


PRODUCTION

Production Office available on the 2nd floor. A separate Green Room is available.

*No Rehearsal Rooms available. A separate break room can be made available upon request.

Green Room is located off stage right. It is equipped with a page/ audio monitor, microwave, sink, and refrigerator. Green Room is supplied with internet connection (phone jack or wireless). Restrooms are located across the hall.





GREEN ROOM AMENITIES



RIGGING

Line Set Data:

Grid Height	55'6"
High Trim (empty batten)	54'7"
Low Trim (empty batten)	4'7"
High Trim (electrics)	30'4"
Low Trim (electrics)	2′4″
Total Line Sets	38 (see Line Schedule)
single purchase counte	erweight system
Arbor Capacity	(see Line Schedule)
Weight size	18 lb.
Pipe Length	52' (first 3 lines are 49')
Pipe Size	2" OD Schedule 40 pipe

Forklift is available by request

Rigging off the grid with chain motor is acceptable (fire curtain must remain uninhibited) **NO RIGGING POINTS EXIST DOWNSTAGE OF THE PROSCENIUM.**

House Drape:

ITEM	#	MATERIAL	WxH
Act Curtain	1	Regal Red, w/ fullness	48' x 30'
Teaser	1 pair	Regal Red, w/ fullness	48' x 10'
Soft Tormentor	2	Regal Red, w/ fullness	11'6" x 30'
Olio Curtain	1	Gold, with fullness	52' x 32'
Legs	3 pairs	Black velour	8' x 30'
Borders	3	Black velour	50' x 8'
Black Traveler	2	Black velour	50' x 30'
Scrim, black	1	Sharkstooth	52' x 29'
Cyclorama, light blue	2	Seamless muslin	50' x 34'

Legs and borders may be moved provided they are returned to original location Electrics and travelers are in a PERMANENT position Scrim and Cycs can be moved with permission

		WEILL CEN	TER LINE SET S	CHEDULE		
DISTANCE FROM PLASTER LINE	LINE SET #	ASSIGNED LINES	MATERIAL WEIGHT	ARBOR WEIGHT	NOTES	PERMENANT
1'-3"	1	ACT CURTAIN		1287 LBS	GUILLOTINE	YES
2"-6"	2	PROJECTION SCREEN		1287 LBS		
3'-0"	3	TEASER		1287 LBS	RED	YES
3'-6"	4	TORMENTOR LEGS		1287 LBS	RED WITH TRAVEL	YES
4'-5"	5	1ST ELECTRIC		2360 LBS		YES
5'-10"	6	2ND ELECTRIC		2360 LBS	BORDER LIGHTS	YES
6'-8"	7			1287 LBS		
7'-6"	8	OLIO		1287 LBS	GOLD	YES
8'-1"	9			1287 LBS		
10'-0"	10	MOVIE SCREEN		1287 LBS	WITH TRAVELER	YES
10"-8"	11	BORDER		1287 LBS		
11'-6"	12	LEGS		1287 LBS		
12'-0"	13	DS ORCHESTRA SHELL		2574 LBS		YES
13'-6"	14	3RD ELECTRIC		1931 LBS		YES
14'-3"	15			1287 LBS		
14'-11"	16			1287 LBS		
15'-6"	17			1287 LBS		
16'-4"	18			1287 LBS		
16'-10"	19	MID-STAGE TRAVELER		1287 LBS		YES
18'-2"	20	BORDER		1287 LBS		
18'-10"	21	LEGS		1287 LBS		
19'-10"	22			1287 LBS		
20'-9"	23	4TH ELECTRIC		1931 LBS		
22'-3"	24			1287 LBS		
23'-0"	25	US ORCHESTRA SHELL		2574 LBS		YES
23'-4"	26	BORDER		1287 LBS		
24"-3"	27			1287 LBS		
24'-11"	28			1287 LBS		
26'-4"	29	REAR TRAVELER		1287 LBS		YES
26'-10"	30			1287 LBS		
28'-3"	31	5TH ELECTRIC		1931 LBS	CYC LIGHTS	YES
29'-6"	32	6TH ELECTRIC		1931 LBS	BORDER LIGHTS	YES
30'-11"	33	LEGS		1287 LBS		
31'-6"	34			1287 LBS		
31'-10"	35			1287 LBS		
32'-4"	36	BLACK SCRIM		1287 LBS		
32'-11"	37	BLUE CYC (NEW)		1287 LBS		YES
33'-6"	38	BLUE CYC (OLD)		1287 LBS		YES
		- 1- 1				

SHOW POWER

400 amp, 3 phase, 5 wire, 120/208v USL 200 amp, 3 phase, 5 wire, 120/208v USL

100 amp, 3 phase, 5 wire, 120/208v DSL (sound isolated)

LIGHTING

Dimmers:

ETC Sensors 20a. / 2.4 k 209 available stage circuits 80 House, Lobby and Architecture lighting

Control:

ETC Ion Xe 20 console with 2048 outputs ETC Ion ETC 2x20 fader wing Wireless remote focus available

Backup lighting consoles:

• ETC Expression 3 400 channels, 600 cues

Control Location:

Primary position is at back of house. There is a secondary location on the stage right loft.

Circuit Positions

1-26	1 st Electric	165-174	HL Box Boom
27-44	2 nd Electric (Borderlight)	175-179	Proscenium down light
45-62	3 rd Electric	180-181	Stage &Apron Edge light
63-80	4 th Electric	182-184	HR &HL Balcony Boom
81-98	5 th Electric	189-194	SR Torm
99-116	6 th Electric (Borderlight)	195-200	SL Torm
117-	HR Beam position	201-208	SR Floor pockets & drop boxes
128			
129-	HL Beam position	209-216	SL Floor pockets & drop boxes
140			
141-	Balcony Rail	217-224	US Floor pockets & drop boxes
154			
155-	HR Box Boom	225-228	Apron Floor pockets
164			

2nd thru 6th Electrics – circuits on stage left repeat on stage right

Color:

^{*} Remote Focus Unit available*

We only stock a limited amount of Roscolux color media

Instruments:

No.	Туре			Lamp
4	ETC Source Four	10 deg.		HPL 750
24	ETC Source Four	19 deg.	(6x16)	HPL 750
24	ETC Source Four	26 deg.	(6x12)	HPL 750
20	ETC Source Four	36 deg.	(6x9)	HPL 750
6	ETC Source Four	50 deg.	(6x4.5)	HPL 750
11	Martin MAC 250+	moving lig	ght	
	fixtures			
30	Elation LED Par (SixPar 200) fixtures			
8	Chauvet Rouge R2X Wash Moving			
	Light 2.8Amp			
32	Source 4WRD Par body with retrofit			
	(Orchestra shell ceiling and			
	proscenium down lights)			
40	ETC Source Four Par		HPL 750	
15	Altman Sky Cyc single cell		FFT 1000	
4	Altman 7.5 ft. 3 cir. Strip light		300BR40	
2	Lycian 2000 follow spot		MSR 1200	
2	44 ft. 4 cir. Border lights 300BR40		300BR40	

Hazer: Diffusion DF-50

Accessories:

22 - Gobo holder - size "A" steel

20 - donuts 5 1/4"

4 - Source 4 gel extenders

0 - barndoors

0 - tophats

0 - booms

25 - sidearms

Cable:

20 @ 10' stagepin

15 @ 15' stagepin

10 @ 25' stagepin

10 @ 50' stagepin

25 stagepin twofers

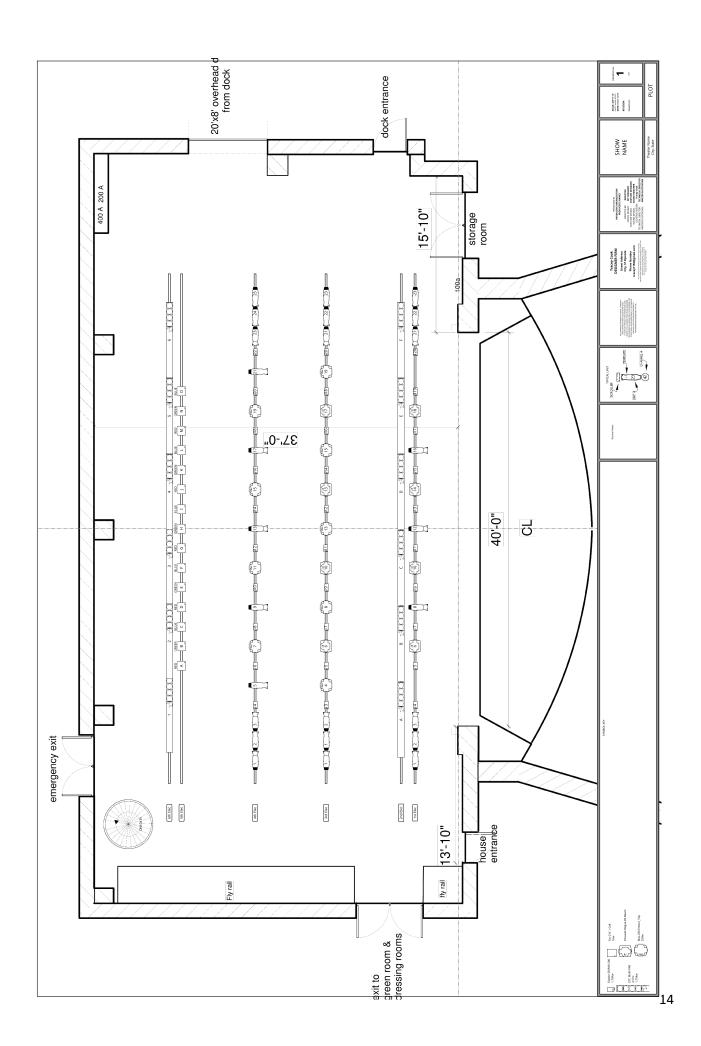
5 stagepin – Edison adapter

Edison

2 @ 10' DMX cable

8 @ 25' DMX cable

^{*}Must go into "EVENT MODE" prior to using haze



SOUND

Sound Mix Location:

House system is located at back of house (Location is under the balcony)

- Approximately 80ft from stage.
- Snake Run is approximately 150 ft from SR to Back of House

Secondary mix position located house right mid aisle row K.

- Approximatley 50ft from stage & 20ft HR of Center
- Can accommodate 8' by 10' Foot Print

Mixing Console:

Midas M32R 32X16 audio board

Speakers:

Hanging of tour PA must be discussed with Weill Center prior to arrival of tour.

NO RIGGING POSTIONS EXIST DS OF PROSCENIUM

Sub position on stage apron is variable (generally center is best)

Main House Left/Right NEXO: GEOS1210 NEXO: GE051230 NEXO: RS18	Main Line Array Main Line Array Dual 18" Subwoofer	18-9 per side 2 - 1 per side 4-2 per side
Front Fills NEXO: PS8U NEXO: PS8U-TD-V3	8" 2 Way Speaker System Controller	4 1
<u>Under Balcony</u> JBL: Control 30	10" 3 Way Speaker	3
Backup Subs: 2 – AGAPE 2X15 subwoofers		

Amps:

Main House Left/Right		
NEXO: NXAMP4X4	Main Line Array	1
NEXO: NXAMP4X1	Main Line Array	1
NEXO: NXAMP4X4	Subwoofers	1
<u>Under Balcony</u>		
Crest Audio: CA4	(left! Right)	1
Crest Audio: CAI2	(center)	1
Monitor Amp		
Rane: MA 65		(6 separate channel)

Non-powered wedge speakers:

4 – Yamaha SM 12IV

2 – Yamaha SM 12V

Amps:

EV 2.0 KW (2ch) Yamaha P4500 (2ch) Crest CA4 (2ch)

Monitor Amp: RANE MA 65 multi channel amp (6 separate channels)
Under Balcony Amp: RANE MA 65 multi channel amp (Left / Center / Right)

Signal Processors:

BSS: BLU-100 12 in 8 out Main PA DSP

BSS: BLU-BOB2 8 Channel Analog Break-out Box

Playback:

Teac Professional

Stereo and Compact Disk player

Microphones:

8 - Shure SM 58A

8 - Shure SM 57A

3 – Shure MX 391/C

8 - Shure MX 202W/C

Wireless:

4 – ULX-D Mics Beta 58 (Band G50)

2 - ULX-D Belt Backs

2 - DPA - 4088 Overear Omni

Receiver – Shure ULXD 4Q (Band G50)

8 - WL 93 lavaliere

Wiring Locations:

US – 3 channels

DSL - 35 channels

DSR - 10 channels

Apron - 2 channels

^{*}Lavalieres and handhelds share frequency channels*

Cable:

- 21 25' 3 pin XLR
- 1 40′ 3 pin XLR
- 12 50' 3 pin XLR
- 2 3' XLR F/F turnaround
- 2 3' XLR M/M turnaround
- 1 6" XLR M/2F splitter
- 1 12" XLR F/3M splitter
- 3 8 channel Whirlwind box (ISO or Direct output)
- 5 50' cables
- 1 16 channel Whirlwind box (ISO or Direct output)
- 2-50' cables
- $2 (3') \frac{1}{4}$ " phono m/m cable
- 1 (10') ¼" phono m/m cable
- 1 (10') ¼" phono RCA m/m cable
- 2 10' Neutrik speaker cable
- 4 50' Neutrik speaker cable

Hardware:

- 17 mic stands
- 10 booms for stands
- 1 6" table top stand
- 4 Pro Co DB-1 Direct box
- 2 Stewart Electronics ADB-1 Direct box
- 2 Pro Co AV-1 A/V interface
- 4 Pro Co MS-2 Mic splitter
- 2 Atlas speaker tripod (8' max. height)

PRODUCTION COMMUNICATIONS

2 channel Clear-Com system to all production areas as well as the ticket booth inputs located SL, SR, spot booth, board op booth, and orchestra pit

Channel B is tied into backstage monitor system

Pick up mics for monitors are tied into sound board, sound board must be on to operate monitors

- 6 Belt packs, single channel
- 11 single muff headsets

FILM PROJECTION

- 1 Sanyo PLC-UF15 Multimedia Projector 8000 Lumens
- 1 Sanyo PLC-XF 1000 Projector 12,000 Lumens

1 - Optimax Theatre Console 35mm projector
 1 - Dolby Digital Cinema Processor
 3 - JBL Professional Full range speaker
 3 - JBL Professional Horn speaker
 3 - JBL Professional Horn speaker

15 - JBL Surround Sound speakers

2 - JBL Professional Subwoofer

- 2 QSC DCA1222 Digital Cinema Amp for Cinema Surround Sound speakers
- 4 QSC DCA2422 Digital Cinema Amp for Full Range SR/ SL Speakers and SR / SL Subwoofers

model # 4642 A

- 1 QSC ISA800T Pro Amp
- 1 38' x 18' projection screen 1:1

CONCERT EQUIPMENT

Orchestra Shell:

Custom design with complete enclosure Overhead lighting built into the flown shells

Music:

Wenger Padded Musician Chairs - 86
Wenger Padded Cello Chairs - 4
Manhassett Music Stands - 70
Music Stand Lights - 66

Wenger Coral Risers - 12 sections

Conductor Podium

Pianos Steinway 9' Concert Grand piano
Kimball 12 rank Pipe Organ (w/ digital output)

ORCHESTRA SHELL




WARDROBE

Dressing Rooms:

All rooms are located on 2nd Floor off SR. Dressing rooms can be reached either by stairs SR or by the lobby elevator located HL.

All dressing rooms contain a toilet/s, fully lit mirrors and shower/s. Lockable lockers

#	style	capacity
2	Star	1
1	Women's Chorus	9 - 15
1	Men's Chorus	6 -10



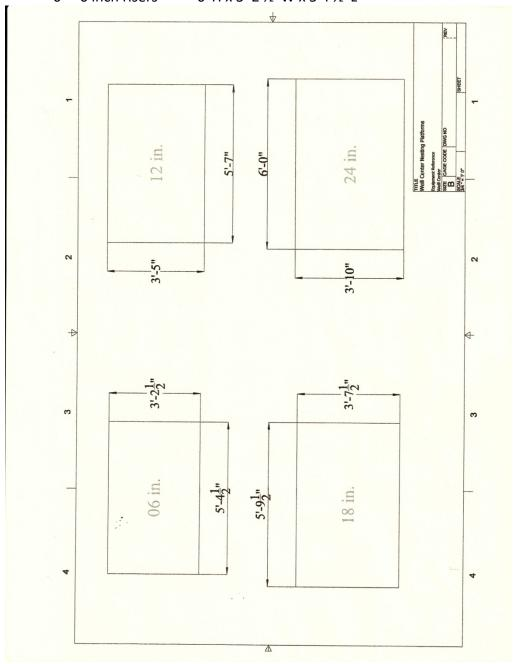
Laundry Room:

<u></u>	
Washer	1 - Top loading
Dryer	1 - Front loading
Rolling racks	5 - 6' x 6'
Iron & board	2

RISERS

Nested riser storage system Risers are custom, not commercially built 24" removable casters

6 - 24 Inch risers 24"H x 3'10"W x 6'L 6 - 18 inch risers 18"H x 3'7 ½"W x 5'9 ½"L 6 - 12 inch risers 12"H x 3'5"W x 5'7"L 6 - 6 inch risers 6"H x 3' 2 ½"W x 5'4 ½"L



MISCELLANEOUS / FACILITY EQUIPMENT

Marley Dance Floor to cover entire stage area from proscenium to upstage wall (Light Gray)

1 – Podium with light and shock mount microphone attachment

Ladder: 1 - 6' fiberglass

1 - 8' fiberglass

1 - 20' fiberglass extension

Scissor lift: Electric drivable w/ 22' maximum height

Sandbags

4 – 25lb

4 - 50lb

2 - 75lb

5 - 100 lb

2 – 150 lb

RENTAL EQUIPMENT AVAILABLE ON PREMISES

Powered Speakers:

3 – QSC K12

2 – QSC K8

3 - QSC K10.2

Splitter Snakes:

Whirl Wind 24' CH 25' FOH – 25'MON EWI 16 CH 10' FOH – 10' MON

In Ear Monitor:

4 - CH SENNHEISER EW 300 G3 Aband

Direct Boxes:

1 - BSS ar-133 Mono Active

2 - Carvin FDR-60 Mono Passive

1 - LR BAGGS Mono Active

1-PROCO DB1 Mono Passive

1 – Radial Tonebone Mono Active

4 - Radial D1 Mono Passive

1 - Radial D2 Stereo Passive

2 – Radial – AV2 Stereo Passive

2 - Radial - JDX Mono Active amp to board

1 – Radial JPC Stereo Active

1 - Rapco DB100 Mono Passive

3 - Whirlwind EDB1 Mono Passive

2 - Whirtlwind IMP Mono Passive 1x3 split

Audio Boards:

1 – Behringer Xair 12

1 – Midas M32

1 – Midas M32R

2 – Midas M32C/DL32

Microphones:

2 - AKG C535

2 – Audix D1

6 – Audix D2

6 – Audix D4

1 – Audix D6

1 – Audix Snare condenser

3 – Audix OM5 Voc/Inst

3 – Audix ADX-51

- 4 Audix 15
- 1 Beyer M300
- 1-DPA 4099
- 1 Rode NT6
- 3 Senn 914
- 1-Senn 421
- 1 Senn 935
- 1 Shure Beta 87C
- 2 Shure Beta 57A
- 1 Shure Beta 52A
- 1 Shure Beta 91
- 4 Shure SM57
- 2 Shure Beta 181 Bi directional
- 3 Shure Beta 181C
- 2 Shure Beta 181 SC
- 3 Telefunken M80

Multimedia Video Projectors:

- 1 Sanyo PLC-XP45 Ultra Long Lens
- 3 Sanyo PLC-XP57 2 w/zoom long lens 1 w/.8 short lens
- 1 Sanyo PLC-EF31N standard zoom lens
- 1 Sanyo PLC-UF15 Standard Zoom Lens
- 1 Sanyo PLC-XP56 Medium Long Zoom Lens
- 1 Christie LX37 38-VIV211-01 Standard Zoom Lens
- 1 Mitsubishi WD8200U Large Venue WXGA DLP Projector Standard Zoom Lens